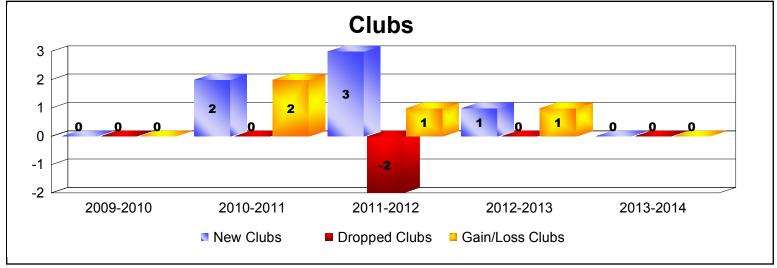
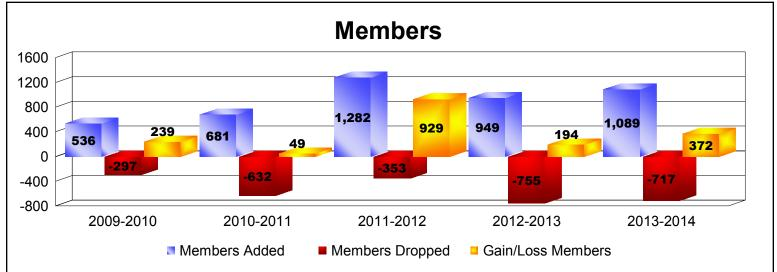
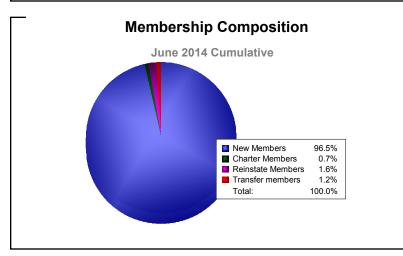
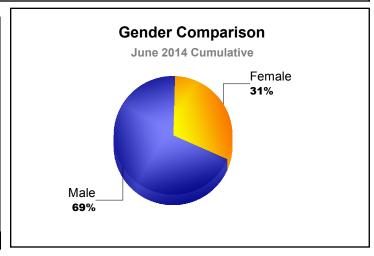
District 300C2 As of June 2014 Cumulative

Year	New Clubs	Dropped Clubs	Gain/ Loss Clubs	New Members	Charter Members	Reinstate Members	Transfer Members	Total Member Added	Total Members Dropped	Gain/ Loss Members
2009-2010	0	0	0	499	0	33	4	536	-297	239
2010-2011	2	0	2	533	107	32	9	681	-632	49
2011-2012	3	-2	1	1131	105	34	12	1282	-353	929
2012-2013	1	0	1	848	32	59	10	949	-755	194
2013-2014	0	0	0	1051	8	17	13	1089	-717	372
Average	1	0	1	812	50	35	10	907	-551	357









MBR0065 Page 1 of 1 9/2/2014 12:30:09PM